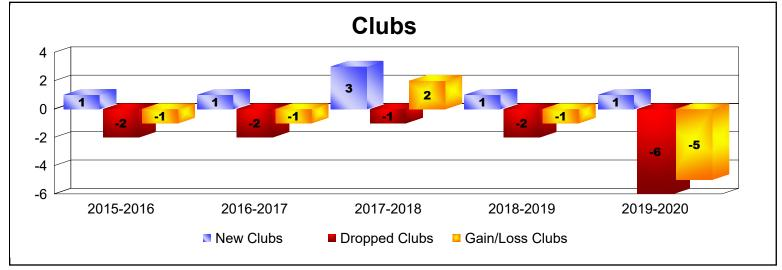
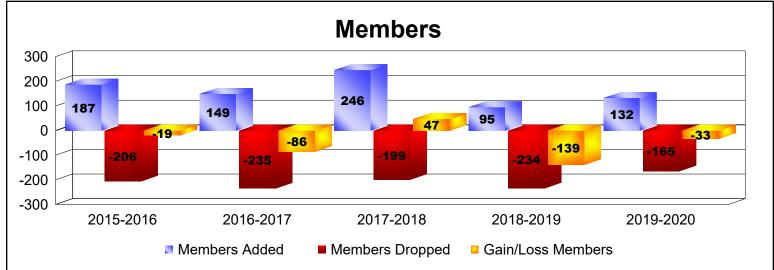
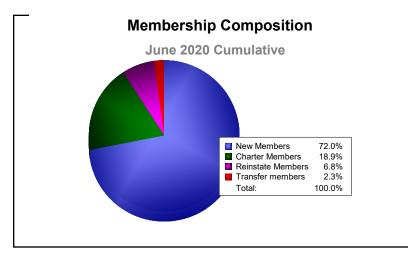
District LC 2

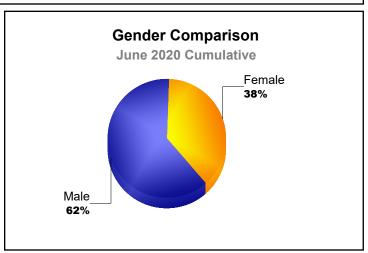
As of June 2020 Cumulative

Year	New Clubs	Dropped Clubs	Gain/ Loss Clubs	New Members	Charter Members	Reinstate Members	Transfer Members	Total Member Added	Total Members Dropped	Gain/ Loss Members
2015-2016	1	-2	-1	144	25	8	10	187	-206	-19
2016-2017	1	-2	-1	114	23	5	7	149	-235	-86
2017-2018	3	-1	2	159	76	5	6	246	-199	47
2018-2019	1	-2	-1	57	21	3	14	95	-234	-139
2019-2020	1	-6	-5	95	25	9	3	132	-165	-33
Average	1	-3	-1	114	34	6	8	162	-208	-46









MBR0065 Page 1 of 1 7/7/2020 3:39:01AM